# 2016 BOCC CRITICAL NEEDS

Robert C. Bux, MD

El Paso County

Coroner/Medical Examiner

# COVERDELL GRANT AWARDED SEPTEMBER 15, 2015



# Comparisons

Denver County

El Paso County

2015 Budget: 2,889,300

2015 Budget: \$2,241,010\*

<sup>\* \$417,998</sup> of 2014 budget through out of county autopsies and toxicology services To date January 1, 2015 – October 31, 2015 - \$415,813

# Comparisons

Arapahoe County

- El Paso County
- 2015 Budget: \$1,541,521
- 2014 Autopsies: 414

- 2015 Budget: \$2,241,010
- 2014 Autopsies: 1049

### **Additional Income Generated**

2014 Autopsy and Toxicology services for other counties: \$417,998.00

2015 Autopsy and Toxicology services as of October 31, 2015: \$415,813.00

# Current El Paso County Coroner Staff

- 4 Pathologists
- 1 Office Administrator
- 1 Administrative Assistant (1 Part-Time)
- 1 Transcribers (1 Part-Time)
- 6 Investigators
- 1 Morgue Supervisor
- 2 Autopsy Assistants (2 Part-Time)
- 4 Toxicologists
- 1 Histologist
- 21 Full Time Employees
- 4 Part Time Employees

# **Staff Comparisons**

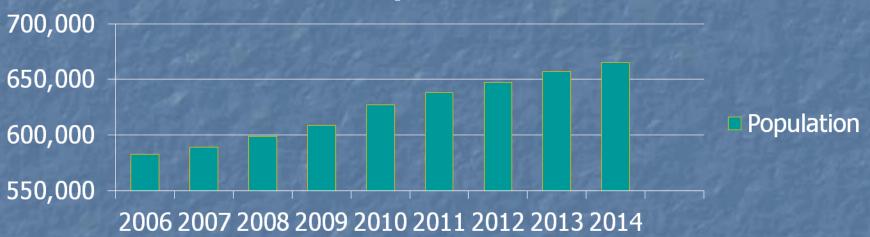
- Denver County
- 3 Pathologists
- 1 Director of Operations
- 3 Administrative Assistants
- 1 Director of Investigations
- 7 Investigators
- 1 Morgue Supervisor
- 3 Autopsy Assistants
- 1 Transcriber
- 1 Fellow
- <u>21 total</u>

#### El Paso County

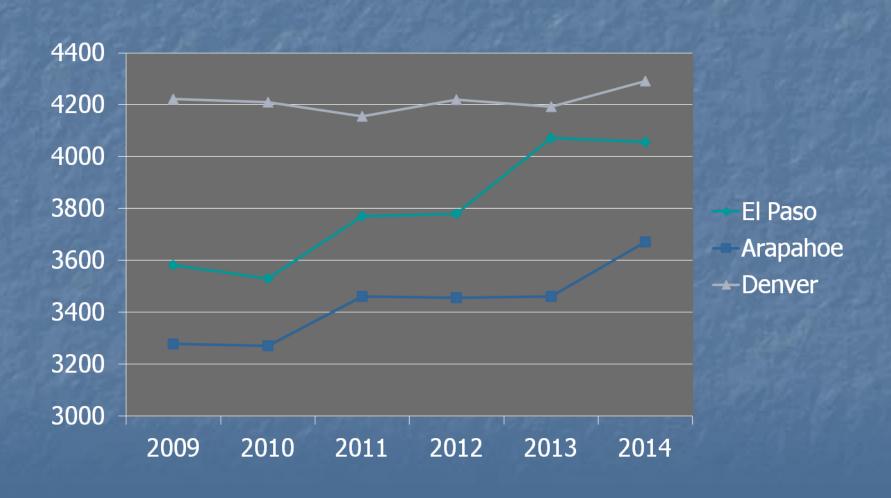
- 4 Pathologists
- 1 Office Administrator
- 1 Office Assistant (1 Part-Time)
- 6 Investigators
- 1 Morgue Supervisor
- 2 Autopsy Assistants (2 Part-Time)
- 1 Transcribers (1 Part-Time)
- 4 Toxicologists
- 1 Histologist
- 21 Full Time (4 Part Time)

# El Paso County Population Growth

**Population** 



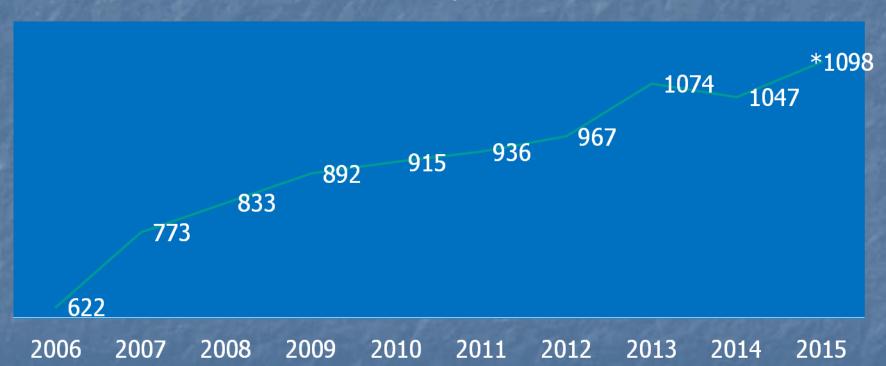
# **Total County Deaths**



# El Paso County Autopsies

#### **Autopsies**

Autopsies



\*2015 autopsy number based on current trend as of 10/31/2015

### CRITICAL NEEDS

One full-time investigators at \$65,000 One part-time at \$10,000

# 2014 Staff vs. Autopsy Comparison

County	Investigators	Chief/ Senior Dep.	Autopsies In/ out	Scenes	Non Autopsy Cases	Autopsies per investigator
Arapahoe	6	1	414/0= 414	N/A	2578	69
Denver	8	1	612/2= 614	945	4403**	77
El Paso	6	1	792/257= 1049	1149	2805	175

<sup>\*</sup>Denver and Arapahoe counties use private transport for all cases except for homicides.

<sup>\*\*</sup>Reported 4403 non-autopsy cases while only 4291 persons died in Denver County in 2014 \*\*\*4056 Deaths reported in El Paso County